Department of Behavioral Healthcare, Developmental Disabilities & Hospitals

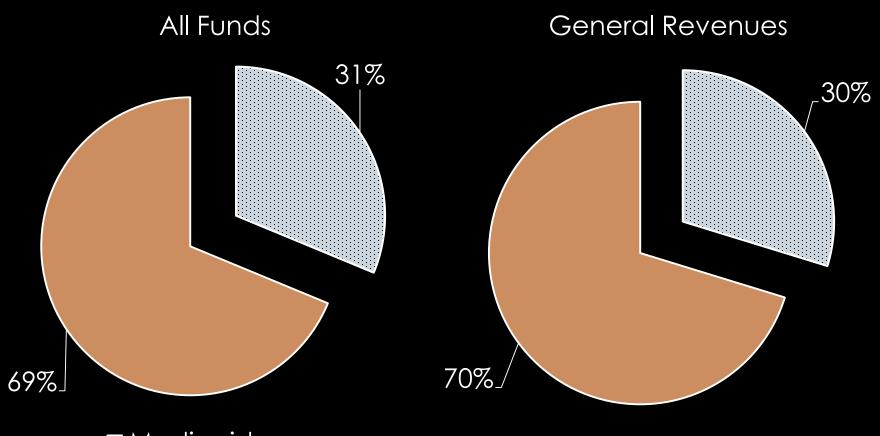
FY 2019 Revised, FY 2020 Recommended & Capital Budgets House Finance Committee March 28, 2019

#### Executive Office of Health and Human Services

- BHDDH is 1 of 4 health and human service agencies under the EOHHS umbrella
  - Along with DHS/DOH/DCYF
- Governor appoints the directors of the 4 agencies
- EOHHS is responsible for managing & providing strategic leadership & direction to the 4 departments

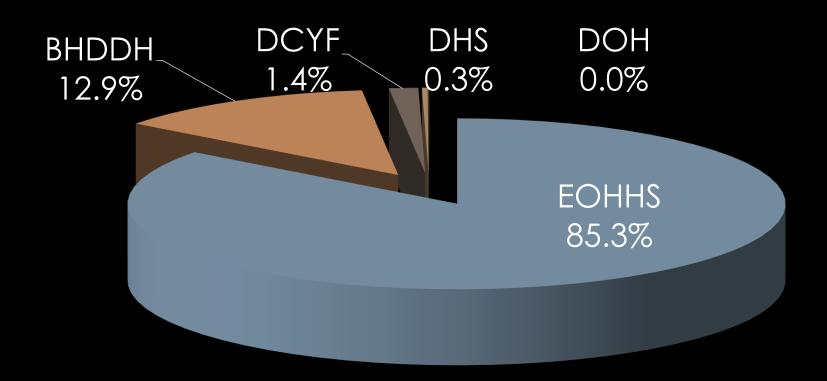
Centralized financial management & legal

#### Medicaid - % of Total Budget



MedicaidAll Other Spending

#### Medicaid Spending by Department



#### **Medicaid Beneficiaries**

<b>Expansion &amp; Disabled</b>	EOHHS	BHDDH
Acute Care	Х	
Mental Health Treatment	Х	Х
Substance Abuse Treatment	Х	Х
Long Term Care	Х	
Other Community Supports	Х	Х
Other Residential	Х	Х

#### **Programs & Services**

Division	Populations	Services	#	Funding
Developmental Disabilities	Adults with intellectual and/or dev. disability	Residential, day & employment	4,464	Medicaid
Hospital Rehabilitation Services (ESH)	Medical, forensic & psychiatric patients	Hospital level of care	217	State/ Medicaid & 3 <sup>rd</sup> party
Behavioral Healthcare Services	Adults w/ mental health and/or substance abuse issues	Residential, inpatient & outpatient services	40,000	BHDDH – fed. funds EOHHS – Medicaid

#### **Governor's Recommendation**

Source	Enacted	Rev.	Rec.	Change
Gen. Rev.	\$188.1	\$194.6	\$195.3	\$7.2
Fed Funds	226.2	240.8	245.9	19.8
Rest Rec	5.1	5.6	6.1	1.0
Other	3.1	1.1	1.2	(2.0)
Total	\$422.5	\$442.1	\$448.5	\$26.0
FTE	1,302.4	1,304.4	1,305.4	3.0

#### **Governor's Recommendation**

Category	Enacted	Rev.	Rec.	Chg.
Salaries/ Benefits	\$121.1	\$124.6	\$126.9	\$5.8
Cont. Serv.	2.8	6.6	7.3	4.4
Operating	28.0	26.1	26.0	(2.2)
Grants	267.1	283.1	286.7	19.6
Capital	3.4	1.7	1.6	(1.9)
Total	\$422.5	\$442.1	\$448.5	\$26.0

\$ in millions

#### **Centralized Services**

- 2017 Assembly authorized establishment of internal service funds for centralized services
  - Information technology, capital asset management & maintenance, & human resources
- Costs previously budgeted in DOA
  - 2018 Assembly included costs in user agency budgets
  - Final FY 2018 & FY 2019 budget

#### **Centralized Services**

All Funds	FY 2019 Enacted	FY 2019 Revised	Chg. to Enacted	FY 2020	Chg. to Enacted
IT	\$2.4	\$3.1	\$0.7	\$3.0	\$0.5
HR	1.7	1.8	0.0	1.8	0.0
Facilities Mgt.	9.3	8.4	(0.9)	8.4	(0.9)
Total	\$13.5	\$13.4	\$(0.1)	\$13.2	\$(0.3)

\$ in millions

 There appears to be some disconnect with amounts showing as spent and budget expectation

#### **Statewide Savings Initiatives**

- Governor distributes statewide general revenue savings enacted for FY 2019 in the Department of Administration
  - Prompt Payment \$0.4 million
    - Vendors voluntarily offer a discount if payments are received within an agreed upon date
  - Contracts \$3.0 million
    - Effort to reduce costs of certain commodities
      - Food, maintenance, office equipment, telecommunications
  - Insurance \$0.5 million
    - Reduce policies for property, crime & malpractice

#### **Statewide Savings Initiatives**

Initiative	FY 2019 Revised	FY 2020
Prompt Payment	\$(6,273)	\$(6,273)
Contract	(204,300)	(204,094)
Insurance	(106,358)	(104,846)
Total	\$(316,931)	\$(315,213)

 Non general revenue savings are not reflected

#### Staffing

#### Full-Time Equivalent Positions

Full-Time Positions	FTEs	Chg. To Enacted
Enacted Authorized	1,302.4	_
FY 2019 Gov. Rev.	1,304.4	2.0
FY 2020 Request	1,304.4	2.0
FY 2020 Governor	1,305.4	3.0
FY 2020 Funded FTE	1,105.9	(196.5)
Filled as of March 16	1,133.0	(169.4)
FY 2018 Average Filled	1,018.6	(283.8)

#### Staffing

FY 2020 Governor Recommendation					
	BHDDH	Statewide			
Gross Salaries (in millions)	\$91.1	\$1,249.1			
Turnover (in millions)	(13.9)	(42.9)			
Turnover %	15.3%	3.4%			
Turnover FTE	199.5	529.0			
FY 2020 FTE recommended	1,305.4	15,413.1			
Funded FTE	1,105.9	14,884.9			
Filled as of March 16	1,133.0	14,123.6			
Funded but not filled	(27.1)	760.5			



Payroll	Filled FTE	Chg. to Prior Period	Payroll	Filled FTE	Chg. to Prior Period
7/7	1,089.0	(3.0)	11/10	1,115.2	0.6
7/14	1,088.6	(0.4)	11/24	1,120.4	5.2
8/4	1,091.1	2.5	12/8	1,122.7	2.3
8/18	1,094.6	3.5	12/22 & 1/5	1,132.1	9.4
9/1	1,099.3	4.7	1/19	1,143.4	11.3
9/15	1,109.0	9.7	2/2	1,141.6	(1.8)
9/29	1,113.5	4.5	2/16	1,143.2	1.6
10/13	1,119.2	5.7	3/2	1,136.6	(6.6)
10/27	1,114.6	(4.6)	3/16	1,133.0	(3.6)

Year to date change from 7/7: add of 44 positions

#### Target Budget

- Budget Office provided a general revenue target of \$184.6 million
  - Current service adjustments of \$5.7 million
  - 5.0% reduction of \$9.1 million
- Department's constrained budget includes \$3.5 million in savings proposals
- Governor accepts \$3.2 million in savings

#### FY 2019: By Program

Program	FY 2018	Enacted	Gov. Rev.	Chg.
Developmental Dis.	\$265.1	\$271.7	\$273.1	\$1.4
Hospital & Community Rehab.	120.4	117.5	123.7	6.2
Behavioral Health	24.3	27.6	39.0	11.4
Hosp. & Comm. Support	1.7	2.9	2.1	(0.8)
Central Mgmt.	4.2	2.7	4.1	1.4
Total	\$415.7	\$422.5	\$442.1	\$19.7

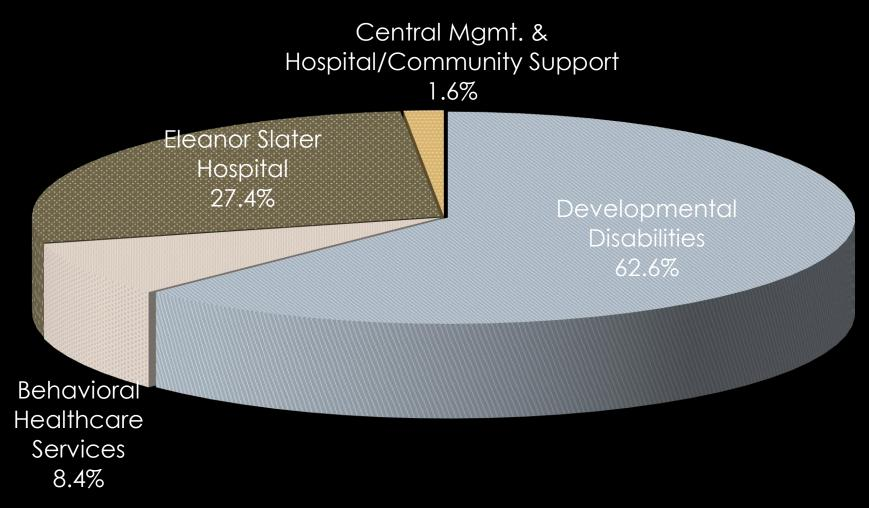
\$ in millions

#### FY 2020: By Program

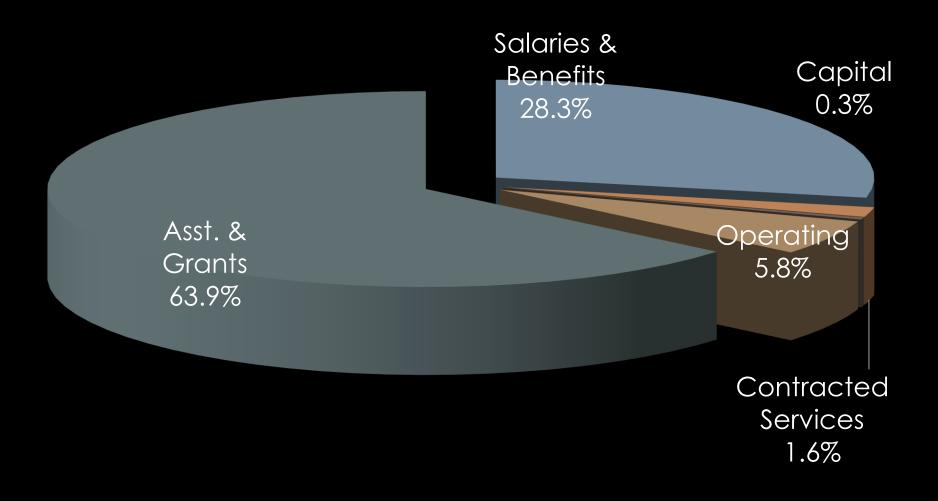
Program	Enacted	Gov. Rec.	Chg.
Developmental Dis.	\$271.7	\$280.9	\$9.2
Hospital & Community Rehab.	117.5	122.8	5.3
Behavioral Health	27.6	37.7	10.1
Hosp. & Com. Support	2.9	2.3	(0.6)
Central Mgmt.	2.7	4.8	2.1
Total	\$422.5	\$448.5	\$26.0

\$ in millions

# Governor's FY 2020 By Program



# Governor's FY 2020: By Category



#### Programs – Items of Interest

Division of Developmental Disabilities

- Consent decree
- Person Centered Supported Employment
- Health Homes
- Eleanor Slater Hospital
  - Reorganization
- Behavioral Healthcare Services
  - Federal grants to address opioid crisis
  - Cooperation with EOHHS for services

#### Division of Developmental Disabilities

Privately Operated Community Based System State Operated System

- RI provides services under its Medicaid Waiver:
  - Residential/Community Supports
  - Day Programs/Supported Employment
  - Community Supports
- RI uses the broadest federal definition
- Waiver did not change services or eligibility
  - State lost revenue from group home tax

- Services also provided in an intermediate care facility
  - Meeting level of care
    - Need of active health and rehabilitative services for those with disabilities
  - Adults with developmental disabilities
  - RI has 3 licensed ICF/DD facilities
    - 2 Zambarano group homes/Tavares Pediatric
  - 1 remaining special care facility is the being closed and potentially repurposed

Benefit	Options	Eligibility/Services Determination
	24-hour group home	
Desidential	Shared living arrangement	
Residential	Independent Living	
	Home with Family	BHDDH
	Day Program	
Community	Supported Employment	
	Respite	
Medical	Rhody Health Partners or Rhody Health Options	EOHHS: eligibility through long term care unit and benefits through Medical Assistance program

#### Eligibility & Services

- An individual is assessed by the BHDDH Eligibility Committee once it receives a completed application
  - Evaluations, medical information, school records and other relevant information
- An assessment is completed & the individual is assigned a tier level & provided authorizations for services on a quarterly basis

- Services are provided and agency bills for the services
- The amount billed for service can differ from the authorization
- Providers also request additional services and funding through the L-9 process
  - Supplemental authorizations

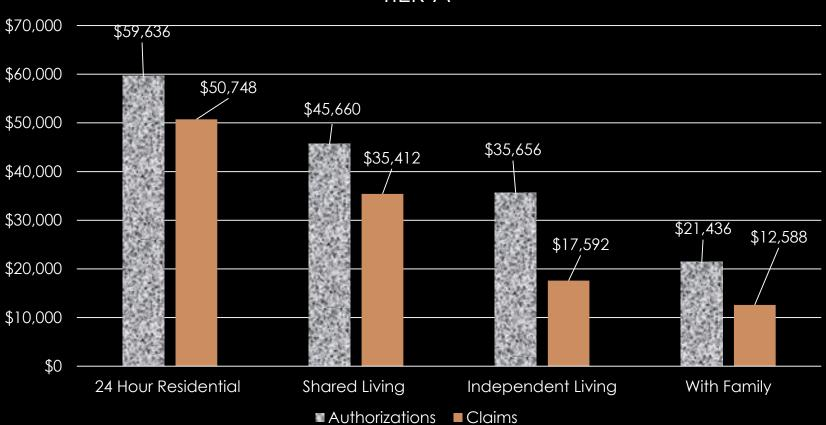
#### **Program Recipients**

February	Authorized & Receiving Services	Case Mgmt. Only	Total
FY 2019	3,826	638	4,464
FY 2018	3,721	643	4,364
FY 2017	3,654	609	4,263
FY 2016	3,638	451	4,089
FY 2015	3,654	362	4,016
FY 2014	3,648	297	3,945
FY 2013	3,635	596	4,231
FY 2012	3,672	552	4,224
FY 2011	3,607	625	4,232

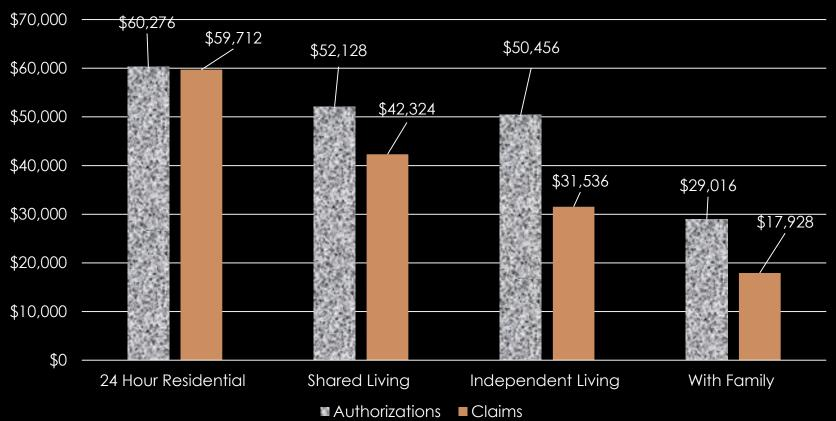
#### Resource Levels – February Report

Tier	Description	2017	2018	2019
A	Low Support	596	551	581
В	Low to Moderate Support	876	798	845
С	Moderate Support	1,381	1,281	1,274
D	High Support with Medical	462	520	513
Е	High Support with Behavioral	335	563	609
No SIS		5	4	3
Total - # receiving services		3,655	3,717	3,825

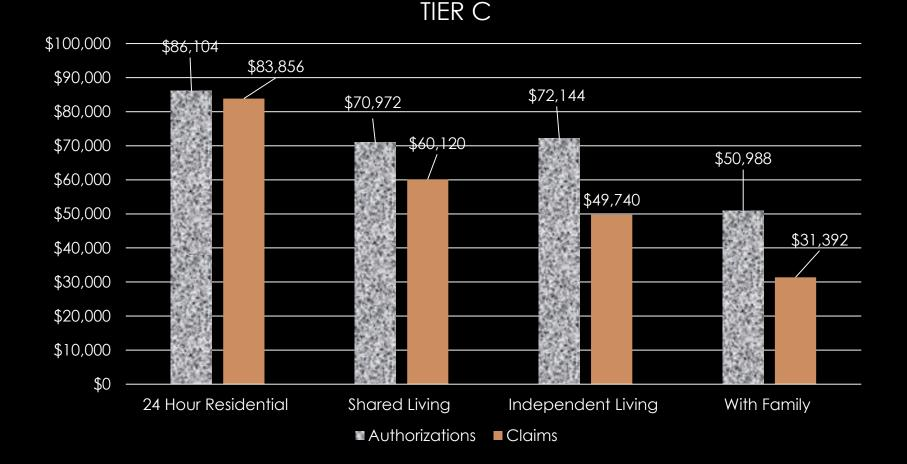
Tier	# of Persons by Setting				
	24 –hour	Shared Living	Ind. Living	With Family	Total
А	11	26	240	302	579
В	67	87	156	515	825
С	412	158	86	545	1,201
D	221	32	17	220	490
Е	373	81	19	121	594
Total	1,084	384	518	1,703	3,689

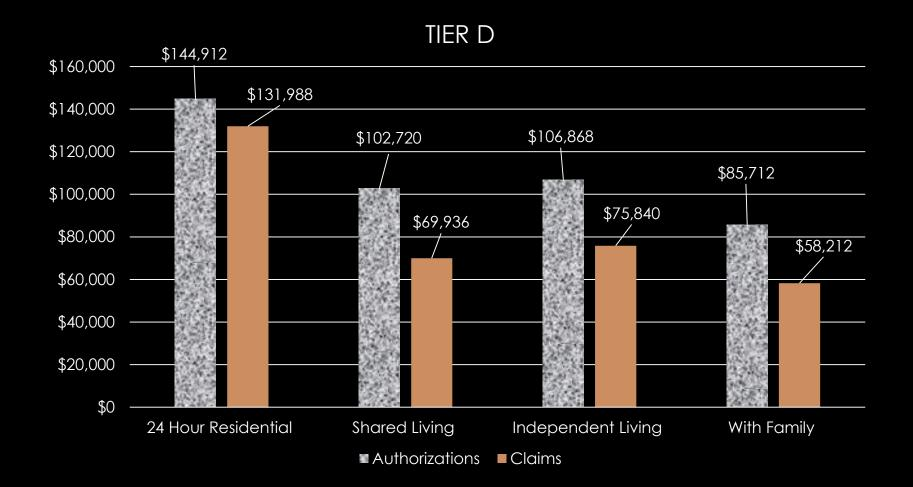


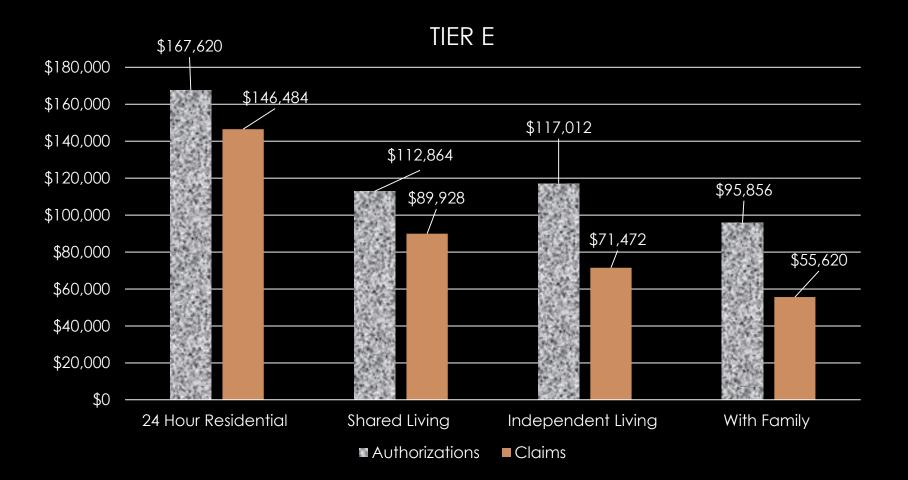
#### TIER A



TIER B







Supplemental Authorizations (L-9)				
Tier	Description	2017	2018	2019
А	Low Support	\$0.7	\$0.6	\$0.3
В	Low to Moderate Support	1.4	1.2	0.7
С	Moderate Support	7.5	5.8	3.1
D	High Support with Medical	3.7	2.0	0.8
Е	High Support with Behavioral	10.0	5.2	2.4
Total (\$ in millions)		\$23.4	\$14.7	\$7.3
# receiving services		852	639	381

# Department of Justice Settlement Consent Decree

- Finding against the City of Providence and the State of Rhode Island in 2013
  - Operating a "sheltered workshop"- Training Thru Placement
  - 90 individuals receiving services through TTP
  - State hired an outside consultant to assist with transition to employment activities

# Department of Justice Consent Decree

- State signed agreement with DOJ
   Convert services provided in the sheltered workshops to employment supported activities
- Contracted with Fedcap prior to the signing of the consent decree
  - Ended 12/31/2013
- Center for Excellence and Advocacy
  - Ended 12/31/2014

#### Four separate populations:

- RI Sheltered Workshop Target Population
  - Those who received services in sheltered workshop setting – state had 9
  - Training thru Placement closed
  - Community Works Services are primary employment services provider for those who attended TTP

- Four populations (continued):
  - RI Day Target Population
    - Receive or have received day services in a facility based setting in the previous year
  - RI Youth Transition Target Population
    - Transition-age according to RIGL & attend high school
  - RI Youth Exit Target Population
    - Transition youth who have exited or will exit high school during: the 2014/2015 and 2016 school year (SY)

 Allow individuals w/ disabilities to interact with those who do not in an employment setting to the fullest extent possible

Offers the same opportunities for both groups
Decree indicates that the state will reallocate resources – funding "follow the person"

### DOJ Consent Decree: State Obligations

Actions	Timeline by:	Progress	
Create Employment 1st Task Force	May 1, 2014	CPNRI, RI Disability Law, RIPIN, parent and family reps on the task force	
Charles Moseley as the court monitor		Hired as court monitor	
Contract with a technical assistance provider	July 1, 2014	Centers for Excellence & Advocacy	
Establish and implement pre- qualification requirements for all supported & int. day service providers	Sept 1, 2014	Certification standards went into effect January 7, 2019	
Establish Sheltered Workshop Conversion Institute	Oct 1, 2014	Paul V. Sherlock Center selected	
Establish an MOU w/ BHDDH, RIDE & ORS	Oct 1, 2014	Signed January 2016	

# DOJ Consent Decree: State Obligations

Actions	Timeline by:	Progress
Develop & implement statewide quality improvement initiative	Nov 1, 2014	In 1 <sup>st</sup> year on consultative reviews & Certification standards went into effect 1/7/2017
Establish detailed program standards for planning & services		Not done
Enter into performance based contracts linking funding to provider achievements	Jan 1. 2015	Person Centered Supported Employment Performance Program began 1/2017
Develop procedures to require provider staff to assist in the transition to supported services	July 1, 2015	Paul V. Sherlock Center selected

# Supportive Employment Services

#### Vocational & Related Services

- Job development, job coaching, job shadowing, benefits counseling & transportation
- Environmental modifications, behavioral skills training and supports, self exploration, career exploration, career planning, job customization, soft skill development and time management training & personal care services

#### Services

Current	Future
Residential	How many 24 group homes?
Community Based Day Programs	How many facilities will the state need to accommodate day services?
Job Development	What services will need to be
Employment	provided?

- As of March 2019
  - State closed the sheltered workshops
  - Agreements with DHS Office of Rehabilitative Services
  - Work with Dept. of Labor and Training

Dept.	FY 2018	FY 2019	FY 2020
BHDDH	\$2.4	\$6.8	\$6.8
DHS/ORS	1.6	1.8	2.0
DLT	-	-	-
Total	\$4.0	\$8.6	\$8.8

- 2018 Assembly added \$1.5 million "to provide adequate resources as community based agencies transition to providing integrated services to comply with consent decree"
- Designated 3 positions be available for a quality improvement team to ensure that agencies transition to providing services that comply
- A new program administrator

Administrative Expenses	Responsibilities
Administrator of Community Services (1 FTE)	Overseeing transition related services, assisting with Consent Decree data collection and reporting, and implementing new transition related polices.
Quality Improvement Team (3 FTE)	Quality on site reviews; policy review; technical assistance and data.

Administration Contracted Services	FY 2019 & FY 2020	Responsibilities
Sherlock Center	\$450,000	Statewide training on person- centered planning and technical assistance on integrated day and employment services
Consent Decree Coordinator	\$100,000	Liaison between court monitor, DOJ and state agencies; assists and coordinates state agencies' reports and responses to the court monitor and the DOJ
Court Monitor (EOHHS budget)	\$450,000	Ensure compliance with the consent decree

Administration Contracted Services	FY 2019 & FY 2020	Responsibilities
NESCO	\$500,000	Perform a rate review of consent decree activities
Advocates in Action	\$249,687	Provide technical assistance to individuals, families and the provider community about policy and program initiatives
Gail Grossman	\$15,000	Consultant Services to assist with the development of a quality management program

# Developmental Disabilities: Historical Spending

Fiscal Year	Total (Millions)	Change	Caseload	Change	Per Person
2018	\$264.0	2.2%	4.376	0.3%	\$60,336
2017	\$258.4	7.0%	4,364	6.7%	\$59,203
2016	\$241.9	1.0%	4,089	1.8%	\$59,168
2015	\$239.5	4.4%	4,018	(1.5%)	\$59,609
2014	\$229.4	1.7%	4,074	(0.4%)	\$54,206
2013	\$225.5	4.1%	4,232	(0.5%)	\$53,276
2012	\$216.5	(10.7%)	4,254	(0.5%)	\$50,897

6% provider tax eliminated starting in FY 2010



Fiscal Year	Total	Chg.	Persons	Chg.	Per Person
2020 Rec*	\$27.3	(0.6)%	127	-	\$214,918
2019 Rev*	\$27.5	(2.2%)	127	(8.6%)	\$216,264
2019 Enact	\$28.1	(6.2%)	139	0.7%	\$202,065
2018	\$29.9	(8.4%)	138	(6.1%)	\$203,654
2017	\$32.7	(6.7%)	147	(0.3)	\$222,286
2016	\$35.0	(4.9%)	210	(2.3%)	\$166,758

\*Excludes centralized services

# **Community Based Program**

Fiscal Year	Total	Chg.	Persons	Per person
2020 Gov. Rec.	\$239.7	3.2%	3,646	\$65,740
2019 Gov. Rev.	\$232.3	1.3%	3,638	\$63,857
2019 Enacted	\$229.2	2.5%	3,646	\$62,876
2018	\$223.7	3.0%	3,711	\$60,291
2017	\$217.8	10.2%	3,647	\$59,712
2016	\$197.6	2.2%	3,638	\$54.311

FY 2019 Revised	Enacted	Dept.	Gov.	Gov. to Enacted	Gov. to Req.
Gen Rev	\$126.3	\$133.9	\$128.9	\$2.6	\$(5.0)
Federal Funds	142.9	147.2	142.2	(0.6)	(5.0)
Rest. Rec.	1.4	1.4	1.4	-	-
RICAP	1.1	5.6	0.5	(0.6)	(5.5)
Total	\$271.7	\$288.5	\$273.1	<b>\$1.4</b>	\$ <b>(</b> 15. <b>4</b> )
FTE	402.6	366.0	366.0	(36.6)	-

- Governor adds \$2.6 million for Division
  - \$3.0 million from general revenues
- Includes \$3.2 million more for privately operated system
  - \$5.6 million from general revenues
  - Primarily unachieved savings from health home initiative
- Includes \$0.6 million less for RICLAS
  - \$0.5 million from federal funds

FY 2020	Enacted	Dept.	Gov.	Gov. to Enacted
General Rev	\$126.3	\$128.9	\$131.4	\$5.1
Federal Funds	142.9	142.2	147.5	4.6
Rest. Receipts	1.4	1.4	1.5	0.1
RICAP	1.1	0.5	0.5	(0.6)
Total	\$271.7	<b>\$273</b> .1	\$280.9	\$9.2
FTE	402.6	366.0	366.0	(36.6)

- Governor recommends increasing
   Division expenses by \$9.2 million
  - \$5.1 million from general revenues
- Governor includes \$11.0 million more for privately operated system

\$5.6 million from general revenues
Includes \$1.8 million less for RICLAS

\$1.4 million from federal funds

	Private	e System	RICLAS		
	Gen Rev	All Funds	Gen Rev	All Funds	
Enacted	\$113.9	\$241.7	\$12.4	\$30.0	
Gov. Rev.	\$116.8	\$244.6	\$12.2	\$28.5	
Change	\$2.9	\$3.0	\$(0.2)	\$(1.6)	
Gov. Rec.	\$119.5	\$252.7	\$11.9	\$28.2	
Gov.to En	\$5.6	\$11.0	\$(0.5)	\$(1.8)	
Gov. Rec. to Rev	\$2.8	\$8.0	\$(0.3)	\$(0.3)	

<b>Governor Recommendation</b>	Gen Rev	Total
Direct Support Professional Wage Increase	\$3.0	\$6.4
Residential Rebalancing	(1.5)	(3.2)
Health Home	(0.5)	-
Total	\$1.0	\$3.2

# Community Based Services: FY 2020 All Funds Change



#### Conflict free case management

- Federal requirement that an agency providing direct services cannot also act as the case manager that helps determine the services to be provided
- Health Home allows the state to leverage a 90/10 Medicaid match for 8 quarters
  - May be over several years as 8 quarters appear to apply to an individual's services
  - Not 8 quarters from the start of the program

- 2018 Assembly approved language necessary to make the change for this model to home health model
  - Submitted as a state plan amendment
  - Plan will be submitted July 1, 2019 for October 1, 2019
- Governor includes FY 2020 savings of \$0.5 million from the higher match rate
  - \$1.7 million in savings in the enacted budget which were restored

- Supporting documentation from BHDDH shows the initiative may cost \$13.4 million
  - \$6.9 million more than enacted for the case management services
    - Includes \$3.2 million for new case management services & \$1.5 million for provider incentives

Not accounted for in the out-years

# Article 16 & 17

- Wage increase for direct support professionals
- Conform to federal rules for participants' rights
- Fiscal intermediary
  - Allows the state to waive choice & use one
  - For the Independent Provider Model in EOHHS but would pertain to BHDDH
    - Choice of BHDDH to change its current process
      - Now use 5 fiscal intermediaries

# **Reporting Requirements**

February 2019 Report				
Individuals	Submitted?			
Total # receiving services	Yes			
In 24-hour residential & shared living	Yes			
Who has a "cost of care" & amount owed	Partial - not the amount collected			
Receiving additional services & reason (L-9)	Partial			
Consent decree information	Yes			
Employed/where & hours worked	No			
Opt out of Rhody Health Options	Yes			
Annual cost reports from providers	No 65			

### **Demographic Issues**

#### Aging population

- Is it still an appropriate placement?
- Should an individual be in a nursing home?
- Younger population
  - Potential caseload increase resulting from those on the autism spectrum
  - Residential Services
  - Community Supports
    - Day programs and family supports
- Requirements for the consent decree

## Caseload as of March 1, 2019

	Privately Operated		RICLAS		
Age	# of Persons	% of Total	# of Persons	% of Total	
	reisons		r eisons		
Up to 30	1,090	29.5%	5	4.1%	
30-39	820	22.2%	12	9.8%	
40-49	574	15.5%	8	6.5%	
50-64	869	23.5%	46	37.4%	
65 & Older	348	9.4%	52	42.3%	
Total	3,701	100%	123	100%	

#### **Residential Services**

Services	Up to 30	30 to 39	40-49	50-64	65 & older	Total
24 hour	122	176	191	387	205	1,081
Shared Living	77	71	71	121	45	385
Ind. Living	58	90	98	206	78	530
With Family	832	483	215	155	20	1,705
RICLAS	5	12	8	46	52	123
Total	1,094	832	583	<b>9</b> 15	400	3,824

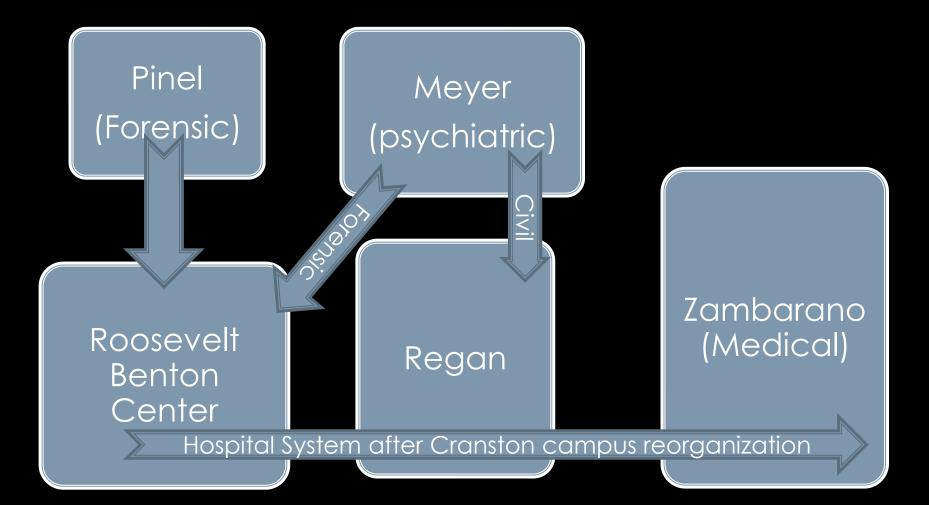
#### Hospital and Community Rehabilitative Services

Eleanor Slater Hospital System Cranston & Zambarano Campuses

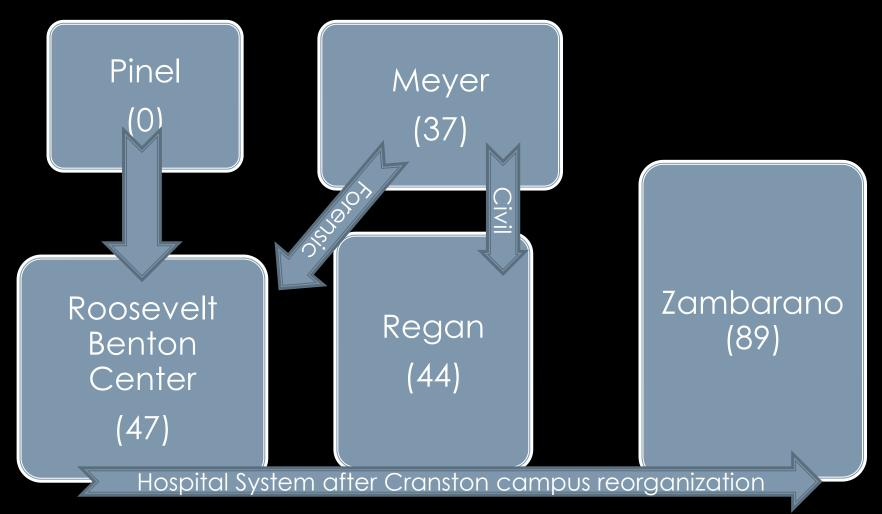
# **Hospital Operations**

Building	Unit	Admission Criteria
Cranston:		
Regan	2 units with medical & psychiatric patients	Hospital level of care
Benton/Adolph Meyer	Adult Psychiatric	Court ordered and voluntary placements
Philippe Pinel	Closed Forensic Unit	Court ordered
Burrillville: Zambarano	Medical	Hospital level of care

# **Hospital Operations**



#### Census as of March 1, 2019



- Assembly passed Section 5 of Article 16 of 2018-H 7200, Substitute A, as amended
- Included \$27.9 million from RICAP funds for renovations to Benton and Regan
- Another \$22.0 million from Certificates of Participation for renovations to Regan

- Governor recommends \$49.9 million in five-year capital plan
  - Department of Administration's budget
  - \$27.9 million from RICAP & \$22.0 million from Certificates of Participation
    - \$6.5 million for pre-FY 2019
  - \$11.0 million for FY 2019
  - \$23.4 million for FY 2020
  - \$6.7 million for FY 2021

Source	FY 2018 Spent	FY 2019	FY 2020	FY 2021	Total
Certificate of Participation (COPS)*	\$ -	\$11.0	\$11.0	\$	\$22.0
RICAP	14.3	2.2	12.4	6.7	35.6
Total	\$14.3	\$13.2	\$23.4	\$6.7	\$57.6

\$ in millions

Debt issued in October 23, 2018

Multiple versions of this project over past decade Different combinations of new and reused space

5-Year Plan	Total Cost
FY 2019 – FY 2023 GBA	\$49.9
FY 2019 – FY 2023	\$23.8
FY 2018 – FY 2022	\$5.7
FY 2017 – FY 2021	\$1.0
FY 2016 – FY 2020	\$3.2
FY 2015 – FY 2019	\$22.9
FY 2014 – FY 2018	\$38.4
FY 2013 – FY 2017	\$36.1
FY 2012 - FY 2016	\$28.2
FY 2011 – FY 2015	\$29.0

- FY 2011 \$29.0 million
  - To downsize from 5 buildings to 3
- FY 2012 \$28.2 million
  - Consolidation plan
- FY 2013 \$36.1 million
- New building & demolish Varley building
   FY 2014 38.4 million
  - New 81k sq. foot building with 150 beds

### FY 2015

- Assembly approved \$22.9 million for new 94K sq. foot, 140-bed psychiatric hospital
- Late in budget process, BHDDH change order increased costs to \$57.6 million
   FY 2016
  - BHDDH requested \$60.0 million
  - Governor did not recommend request pending study of needs of the hospital
  - Included only prior spending on the project

### FY 2017

- BHDDH requested \$12.5 million
- Gov./Final budget includes \$1.0 million for feasibility study
- FY 2018
  - Feasibility study not pursued
  - BHDDH requested \$21.0 million
    - Budget includes \$5.7 million for repairs to Regan and Benton facilities

Building	<u>Pre-R</u> Units	<u>eorg:</u> Patients	<u>Post-Reorg:</u> Units Patients	
Regan	2	46	4	83
Meyer	5	63	Facilities to be closed	
Pinel	1	20		
Benton	Training	School	2 46	
Zambarano	6	91	6	91
Total	14	220	12	220

### Hospital & Community Rehabilitative Services

	Enacted	Gov. Rev.	Gov. Rec.	Change
Salaries & Benefits	\$79.4	\$81.6	\$81.3	\$1.9
Operating	19.7	19.8	19.9	0.2
Contracted Services	0.7	2.4	2.8	2.1
Grants	16.0	19.2	18.1	2.0
Capital	1.6	0.7	0.6	(1.0)
Total	\$117.5	\$123.7	\$122.8	\$5.3
FTE	858.8	841.4	841.4	(17.4)

## **Hospital Operations**

### Accreditation

- Receive an initial denial which was reinstated in November 2017
- Not provided initial findings or mitigation plan
- Governor recommends \$0.7 million for 39 positions in FY 2018

Hired hospital compliance officer

- Positions total \$3.4 million from all sources
  - Assume savings from reducing overtime offset costs

No funding for FY 2019

### **Hospital Operations**

### 

 Funding for new positions hired in FY 2018 not included in the enacted budget

### Security contract

- Entered into a \$2.1 million new security contract in March 2018
- Only requested \$0.4 million for FY 2019 which was recommended and included in the enacted budget
- Claiming/Third party billing
  - Medicaid does not appear to be the payer of last resort - not consistent with state law

### **ESH Receipts**

FY	Pharmacy - Part D	Other Third Party Billing	Total	Avg. Census
2020 Rec	\$2.5	\$2.0	\$4.4	231
2019 Rev	\$2.3	\$1.8	\$3.6	231
2018	\$2.2	\$2.0	\$4.2	223
2017	\$2.6	\$2.4	\$4.9	240
2016	\$3.2	\$3.3	\$6.5	274
2015	\$2.9	\$3.1	\$5.9	281
2014	\$2.4	\$3.1	\$5.5	273
2013	\$2.5	\$2.6	\$5.1	275

## FY 2020 Budget Proposals

Proposals	Gen. Rev.	Total
Laundry Services	(\$0.5)	(\$1.0)
Radiology Services	(0.1)	-
Physician Charges – Maximize Medicaid	(0.5)	-
Medicare Part B Claiming	(0.2)	-
Total	(\$1.3)	(\$1.0)

## FY 2020 Budget Proposals

Proposals	Explanation
Laundry Services	Outsource institutional laundry Current staff will be reassigned so unclear how savings will be achieved Cost of contract?
Radiology Services	Outsource radiological services Retain technologists 1 radiologist reading 440 x-rays/year Governor does not eliminate the position Does not fund contracting the services

## FY 2020 Budget Proposals

Proposals	Explanation
Physician Charges – Maximize Medicaid	Change in billing method to allow the state to increase its Medicaid funding
Medicare Part B Claiming	Improve physician documentation and coding to ensure third party receipts to offset state expense

### Behavioral Healthcare Services

### Behavioral Healthcare Services

- Monitoring & development of mental health & substance abuse services
  - Community recovery support services
  - General outpatient & residential programs
  - Housing and vocational programs
  - Prevention activities
  - Detoxification programs

### **Behavioral Healthcare Services**

	Enacted	Gov. Rev.	Gov. Rec	Change
Salaries & Benefits	\$5.5	\$5.7	\$6.8	\$1.3
Cont. Services	-	1.9	2.0	2.0
Operating	0.5	0.7	0.6	0.1
Grants	21.2	30.5	27.9	6.7
Capital	0.4	0.3	0.4	-
Total	\$27.6	\$39.0	\$37.7	\$10.1
FTE	44.0	62.0	63.0	19.0

### Behavioral Healthcare Services

### Statewide funding

- Rhody Health Partners & Expansion program provide benefits to disabled & non-disabled adults
- Reinventing Medicaid moved SPMI services in-plan
- Can now leverage Medicaid providing services for those with substance use disorders in facility that is considered an Institute of Mental Disease (IMD)

EOHHS Budget	FY 2019 Gov. Rev.	FY 2020 Gov. Rec.
Rhody Health Partners	\$249.7	\$262.9
Expansion	474.7	483.7
Total	\$724.4	\$746.6

### Behavioral Healthcare Services

- Governor's Overdose Prevention & Intervention Task Force
  - Recovery housing certification & recovery community centers
    - RICARES performs the certification training
    - Governor includes \$100,000 for FY 2019 and FY 2020 from general revenues
    - BHDDH can use federal funds instead

### Behavioral Healthcare (BH) Link

- Opened in May 2018 operated by Horizon Healthcare Partners
  - Comprised of Community Care Alliance, Kent Center, Tides Family Services & Newport Mental Health
  - Located in East Providence
- FY 2019 budget included \$650,000 from general revenues one time funding
  Also supported by BHDDH federal block grant funds

### Behavioral Healthcare (BH) Link

- Hotline 24/7 call in center to connect appropriate care & resources when someone is experiencing a crisis
  Triage Center – walk-in/drop off facility where clinicians connect people to immediate/stabilizing services and long term care supports
- State received approval to leverage Medicaid for services – EOHHS budget

### Behavioral Healthcare Services

- BHDDH has 16 federal grants supporting community based programs & agencies
  - FY 2019: \$33.9/FY 2020: \$33.1 million
  - Services include:
    - Opioid Crisis and Intervention
    - Prevention
    - Residential treatment
    - Inpatient & outpatient services
    - Recovery services & peer support
    - Housing Assistance

### **Behavioral Healthcare Services**

Governor – Federal Funds	FY 2019	FY 2020
State Opioid Response Grant	\$6.5	\$12.6
Substance Abuse Block Grant	\$7.6	\$7.6
Partnership for Success	\$1.4	\$2.3
Promoting Integration (PIPBHC)	\$1.0	\$2.0
State Incentive Grant	\$2.2	\$0.2
Mental Health Block Grant	\$2.0	\$2.0
SBIRT(Screening, Brief Interv. & Referral to Treatment	\$1.7	\$1.7
Social Services Block Grant	\$1.1	\$1.1
Medication Assistance Treat.	\$1.3	\$0.5

### Behavioral Healthcare Services – New Grants

- State Opioid Response Grant
  - Awarded a \$25.2 million federal grant
  - Governor includes \$6.5 million for FY 2019 & \$11.9 million for FY 2020
  - Department submitted a plan for federal approval that has 26 activities identified
    - Community Treatment & Recovery
    - Residential Supports/Family & Prevention Programs
  - Notice of an additional \$6.0 million that can be used either FY 2019 or FY 2020

### State Opioid Response Grant

Program	Activity	Total
Mobile Treatment	Assertive Community Treatment	\$1.5
Community Connections & Access	New FTE will link services and supports to community networks	\$1.1
BH Link	24/7 facility to assist those in crisis	\$0.9
Hope Initiative	In coordination with the State Police	\$0.9
Corrections to the Community	Continuity of care for those receiving medication assistance treatment in prison and returning to the community	\$0.4
Family Residential Treatment	For 6 to 8 families (women & children) up to 6 months w/wrap around services & navigation 6-12 months after discharge	\$0.6

### State Opioid Response Grant

\$ in millions

Program	Activity	Total
Enhanced Detox Services	Detox w/psychosocial intervention and peer recovery services	\$0.5
Residential	Treatment for un/under insured with a focus on priority population	\$0.4
Trauma Informed Housing Retention	Services to 100 DCYF involved families and young adults at risk	\$0.3
Recovery Housing	More level 2 and level 3 recovery housing beds	\$0.4
Recovery Centers	3 centers located in Washington County, northern RI and the East Bay	\$0.5
Recovery Employment	Real Jobs Recovery Program	\$0.2

99

### State Opioid Response Grant

Program	Activity	Total
Opioid Overdose Solution Grants	Community initiated grants for local solutions Must partner with behavioral health org./community health center	\$1.3
Prevention Coalitions	Opioid Regional coordinator YMCA/ Boys and Girls club passes	\$1.1
Project Success Expansion	Add counselors into 8 – 10 school districts	\$0.5
Naloxone	Purchase to distribute statewide	\$0.5
Media Campaign	Statewide campaign to address negative public attitudes associated with medication assistance treatment	\$0.2

### Behavioral Healthcare Services – New Grants

- Promoting Integration of Primary and Behavioral Health Care Grant
  - Awarded a five-year \$10 million federal grant
  - Governor includes \$1.0 million for FY 2019 & \$2.0 million for FY 2020
  - Grant will target 1,000 individuals with mental illness and co-occurring chronic health conditions
  - Focus on several high need communities designated as medically underserved

### Behavioral Healthcare Services – New Grants

- Promoting Integration of Primary and Behavioral Health Care Grant
  - Goal is to identify, screen and assess youth and their families who are at risk or experiencing chronic health issues and serious emotional disturbances

### **Federal Grants**

Residential Treatment	<ul> <li>Substance Abuse Block Grant</li> <li>EOHHS Medicaid – Rhody Health Partners</li> <li>State Opioid Grant</li> </ul>		
Inpatient & Outpatient Treatment	<ul> <li>Substance Abuse Block Grant</li> <li>Mental Health Block Grant</li> <li>EOHHS Medicaid – Rhody Health Partners</li> </ul>		
Prevention/ Screening	<ul> <li>Promoting Integration of Primary &amp; BH Care</li> <li>Substance Abuse Block Grant – Municipal Task Forces</li> <li>SBIRT grant</li> <li>State Innovation Grant – underage drinking &amp; prescription drug misuse &amp; abuse those age 12-25</li> </ul>		

### **Federal Grants**

Recovery Centers/Peer Supports	<ul> <li>Substance Abuse Block Grant</li> <li>Mental Health Block Grant</li> <li>EOHHS Medicaid – Rhody Health Partners</li> <li>General Revenues</li> </ul>	
Centers of Excellence	<ul> <li>Medication Assistance Treatment Grant</li> <li>EOHHS Medicaid – Rhody Health Partners</li> <li>Pay for treatment</li> </ul>	
Housing	<ul> <li>CABHI (Cooperative Agreement to Benefit Homeless Individuals)</li> <li>Mental Health Services for the Homeless</li> <li>PATH (Projects &amp; Assistance in Transition from Homelessness)</li> </ul>	

### **Federal Grants**

Planning/ Evaluation

Issues

- Evaluation of state's opioid programs
- State Innovation Model (SIM) grant ending
- Behavioral Healthcare Clinics grants ended
- Youth Treatment Planning Grant
  - Impact of Federal Changes
    - Services for opioid disorder treatment, mental health and other substance abuse disorders
  - Impact on EOHHS from programs that started using federal grants
    - Centers of Excellence
    - SBIRT grant
    - State Opioid Response

## Adult Use Marijuana

- Article 20 of 2019-H 5151 to establish the authorization & regulation of an age 21 & older program
  - The regulation is centralized within the new Office of Cannabis Regulation within the Department of Business Regulation
- Governor includes a new Substance Abuse Disorder Program Administrator in BHDDH
  - Does not fund the position

## Adult Use Marijuana

- EOHHS has \$1.0 million to support local substance abuse disorder prevention, treatment and recovery program and to manage grant programs and work with other state agencies
- Amendment has been requested creating a restricted receipt account in BHDDH

### Behavioral Healthcare Services

- The Governor recommends \$66,800 for FY 2019 and FY 2020 for prevention programs in junior high middle school
  FY 2019 revised budget includes \$330,000 from federal funds for a media campaign
- Revised budget also includes \$250,000 from federal funds to evaluate state's treatment programs

## Behavioral Healthcare Services

# Administrative and contracted services support

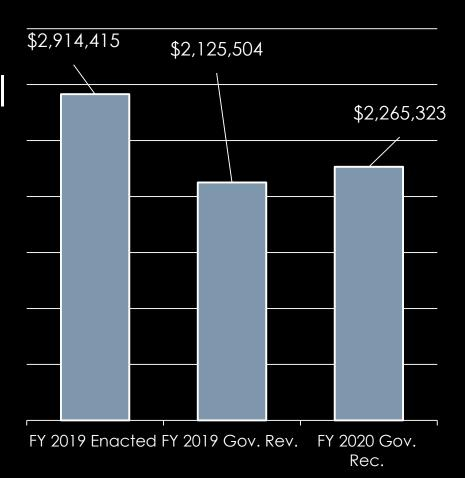
	FY 2019 Enacted	FY 2019 Gov. Rev.	Change to Enacted	FY 2020 Gov. Rec.	Change to Enacted
Salaries & Benefits	\$5.5	\$5.7	\$0.2	\$6.8	\$1.3
Contracted Services	0.0	1.9	1.9	2.0	2.0
Operating Expenses	0.9	0.9	0.1	1.0	0.1
Total	\$6.4	\$8.5	<b>\$2.2</b>	\$9.8	\$3.4

## Other Department Programs

Hospital & Community System Supports Central Management

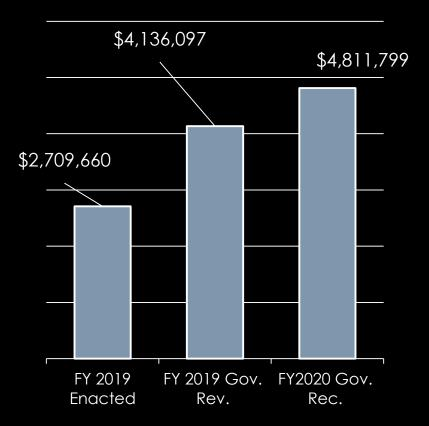
## Hospital & Community System Support

- Operational support to hospital & community patient care system
   Financial Management
- Human Resource Management



## **Central Management**

- Administration
  - Leverage Medicaid for staffing
- Constituent affairs
- Policy
- Strategic planning



### **Capital Plan**

- 12 Projects totaling \$69.2 millionMixed Funding
  - RICAP Funds: \$65.8 million
  - Federal Funds: \$3.4 million
- \$17.8 million in FY 2020 through FY 2024
  RICAP Funds: \$17.7 million

### **Capital Projects**

### BHDDH 2020 - FY 2024 Capital Plan

Substance AP	Ongoing	2.3	RICAP
Hospital Equipment	Ongoing	2.6	RICAP
DD Residential	Ongoing	8.0	RICAP
MH Residences	Ongoing	3.2	RICAP
ESH - Records System	New	\$1.3	RICAP
Project	Status	Cost	Funds

## **Capital Projects**

### DOA 2020 - FY 2024 Capital Plan

Project	Status	Cost	Funds
DD Group Home - AP	Ongoing	\$3.5	RICAP
DD Regional Facilities AP	Ongoing	\$2.0	RICAP
Residential Support	Ongoing	\$7.8	RICAP
Total		\$13.3	

## Annual Reporting Requirements

- 2013 Assembly enacted legislation requiring OMB to prepare, review and inventory all reports filed with Assembly
  - Report to be presented to Assembly as part of budget submission annually
- BHDDH is required to submit 4 reports
- Currently submitting all
  - Not all in compliance

### **Annual Reporting Requirements**

- Monthly caseload information for those applying for and receiving services through the Division of Developmental Disabilities
  - Reports had been submitted
  - Department has not included the additional data required by the 2016 Assembly
    - Employment data
    - Patient liability collections
    - Cost reports